



NATIONAL STUDENT CLEARINGHOUSE RESEARCH CENTER



Among all starting undergraduates in 2008 (3.6M students)

37%

attendedthathsojngststitutions
within the
first six
years



Among all students currently enrolled



Of enrollments at each institution at any given time are mobile (transferring in & out)



All bachelors degree recipients 2014/15 (1.5M graduates)



attended two or more institutions

63%

of those who started at age 20 or younger

© 2018 National Student Clearinghouse. All Rights Reserved.



All bachelors degree recipients 2014/15 (1.5M graduates)

40%

at least one stop out

All associates degree recipients 2014/15 (0.5M graduates)

at least one stop-out





How Do We Know Reverse Transfer Increases Completion Rates?

66% of students transfer before earning an associate's degree

NATIONAL STUDENT CLEARINGHOUSE® RESEARCH CENTER®

How Does Reverse Transfer Relate to Retention and Bachelor's Degree Completion?



CWID DATA NOTE

Reverse Credit Transfer and the Associate's Degree Advantage by Jason L. Taylor and Sheena A. Kauppila

DATA NOTE NO.10

AUGUST 2017

Introduction and Context

This Data Note is the tenth in a series of publications that share results from research associated with the Credit When It's Due (CWID) initiative. CWID is a multi-state initiative that supports the development and implementation of reverse credit transfer

examined differences in retention and bachelor's degree completion for students who did and did not complete an associate's degree via reverse credit transfer. The sample included 3,604 transfer students in Hawaii, 10,021 transfer students in Minnesota, and 21,133 transfer students in Ohio.

NATIONAL STUDENT CLEARINGHOUSE RESEARCH CENTER



Ohio Data

5% Higher for RT Students

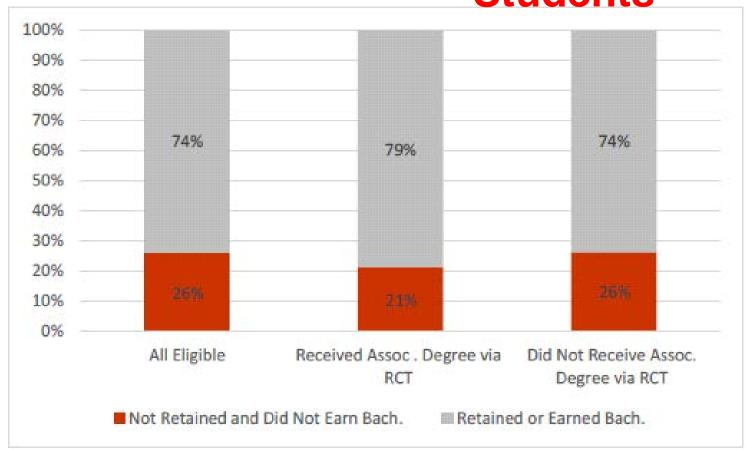


Figure 3. Retention or bachelor's degree completion within 3 to 4 years of implementation (Ohio)



Hawaii

11% Higher for RT Students

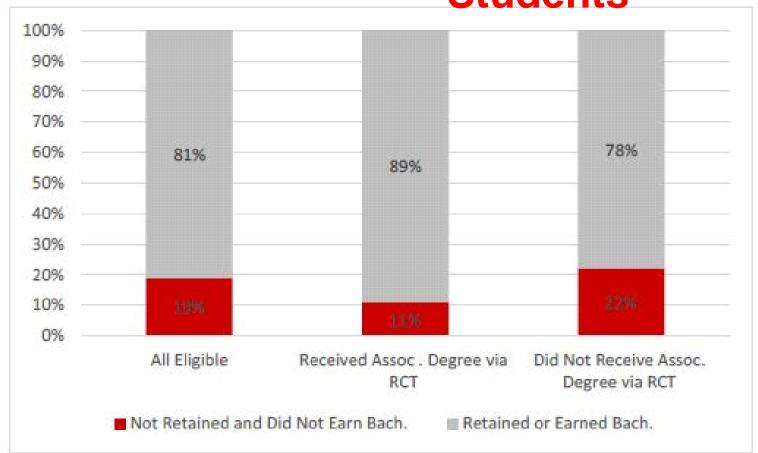


Figure 1. Retention or bachelor's degree completion within 1. 5 to 2.5 years of implementation (Hawaii)



Minnesota Data 18% Higher for RT Students

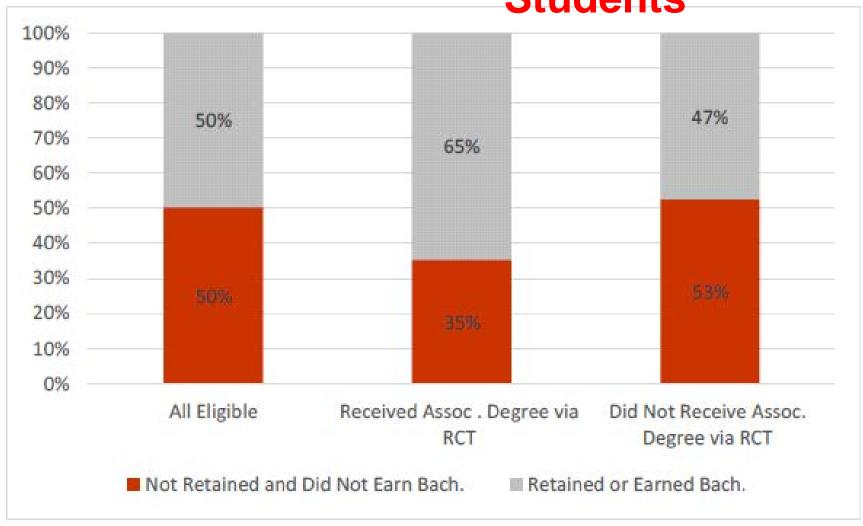
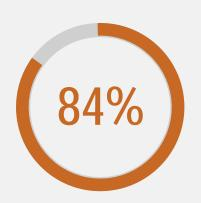


Figure 2. Retention or bachelor's degree completion within 0. 5 to 1.5 years of implementation (Minnesota)

University of Texas El Paso & El Paso Community College



"Looking at **student outcomes** once students earned their associate's degree, a substantial portion of the sample **completed their bachelor's degree** as of Spring 2014 (n = 1,740; 84%).


Very few (less than one percent) are still persisting toward their four year degree, and only 16 percent (283 students) left without completing their degree at UTEP."

Reverse Transfer and Degree Awarding Agreements to Help Transfers earn their Associates at a Four Year School, R. Boren, D. Ekal, A. Vasquez, C. Westman, D. Hendry



How Do We Know Reverse Transfer Increases Completion Rates?

- Incentivizes students to complete a bachelor's degree
- Provides a milestone for degree obtainment
- Makes a seemingly insurmountable goal more achievable
- Gives a feeling of accomplishment
- Provides positive momentum towards a bachelor's degree
- Increases student income while in college and their lifetime earnings
- Increases chance of accomplishing goals



Students Increased Income

"For associate degrees, this review affirms that completing an associate degree yields strongly positive, persistent, and consistent earnings gains: studies show that completing an associate degree yields on average approximately

\$4,640—\$7,160 per annum in extra earnings compared to entering college but not completing an award."



The Labor Market Returns to Sub-Baccalaureate College: A Review By: Clive Belfield & Thomas Bailey | March 2017

▼REVERSETRANSFER →

- The ONLY national solution that enables the exchange of course and grade data for awarding degrees
- Supports your student success initiatives by helping to increase both associate and bachelor degree attainment
- Alleviates the workload for community colleges and universities in the reverse transfer process





Why a National Solution?

- Most students are mobile
 - 54% of enrollments (transfer ins and outs) at a typical institution are mobile at any given time, on average
- Transfer patterns are complex
 - 25% of all transfers move between states


Reverse transfer can make the difference!

Potential Completers Washington

Destination state for potential		Potential	
completers who started	Potential	completers	
enrollment in Washington	completers #	%	
Starting cohort**	73,630	100.0%	
WA	62,250	84.5%	
MULTI-STATE	2,911	4.0%	
OR	1,631	2.2%	
CA	1,259	1.7%	
ID	696	0.9%	
UT	636	0.9%	
AZ	474	0.6%	
TX	349	0.5%	

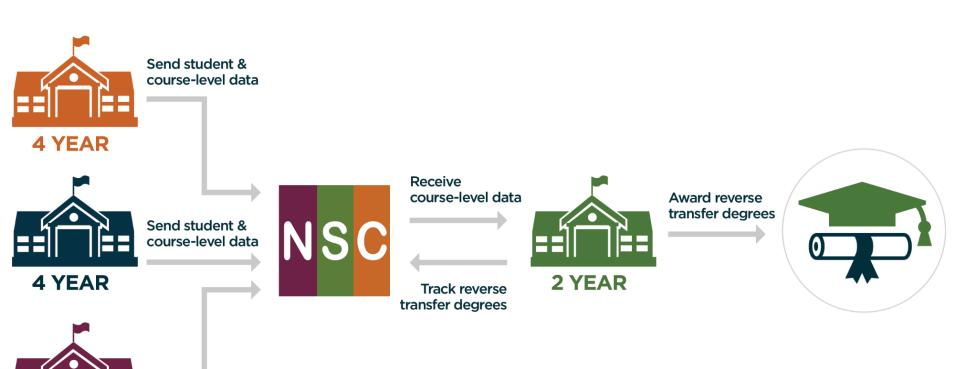
Potential Completers Washington

Origin state for potential completers who subsequently enrolled in Washington		Potential completers %
TOTAL	8,035	100.0%
CA	1,606	20.0%
OR	1,270	15.8%
AZ	766	9.5%
ID	570	7.1%
TX	343	4.3%
MT	251	3.1%



The most important reason is the student receives a credential in which they have earned!

How does Reverse Transfer work?



Send student & course-level data

4 YEAR

Pipe Delimited File

Example of a body record:

```
RTD1|7100003|123456789||John|S|Smith|Sr|19850814|12345 Somewhere

Dr.||Someplace|VA|77396|US|703 999 9999|Someone@hometown.edu|Y||||CHEM|1405|Intro
Chemistry|Fall 2014|20140825|20141214|B|20141214|3|Regular
Enrollment|y|Math|025|||888888|12131415||||
```



- Trusted central location for storing and receiving data
- Crosses public, private and state lines
- Free and unlimited course and grade data exchanges with multiple partners. This is course/grade data exchange, not transcript exchange
- The ability for hosts to send all reverse transfer data, for all degree granting institutions, in **one file submission**
- The ability for Degree Granting Institutions to download their data from all hosts in one location



- Increased data quality from for everyone because of automatic data validation.
- Current student contact information to ensure diplomas are sent to the right address.
- Ability to identify files meant for the reverse transfer process versus receiving transcripts that are not identified as reverse transfer.



- Searchable by student for the degree granting institutions
- Reports for both sides to track the number of degrees awarded, the data sent and received
- Identification of courses as "core" courses that are part of general education requirements
- A flag to indicate a student has completed the core courses



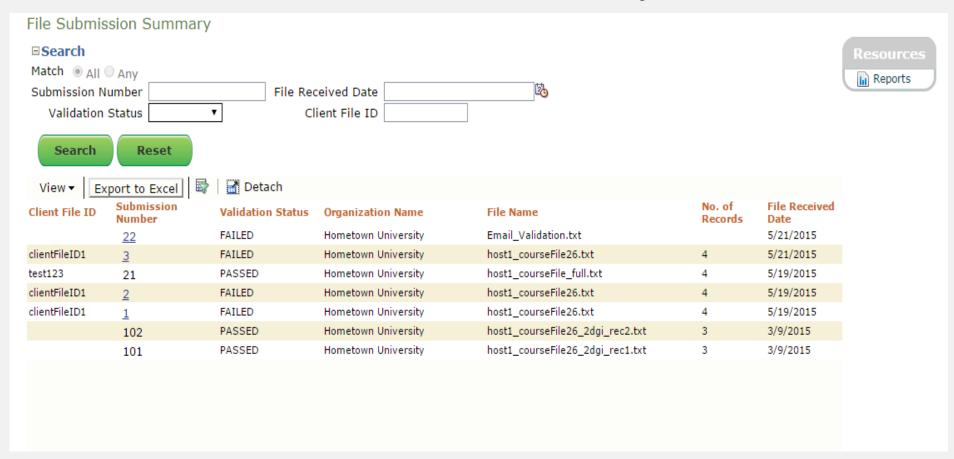
- Filter for associate degrees before sending to 2 year institutions.
- Download cumulative student data when the 2
 year is ready to evaluate for the semester and
 receive student data when based on a
 threshold of total earned hours.



- Ability to send and receive at the state/system level.
- Implementation guide to walk you through the process

Data Fields	Host OPEID	R	Student Email Address	R	Course End	R
	Host Student ID	R	DGI OPEID	R	Date Grade	R
	ITIN – IRS identifier	R	DGI Student ID (if available)	0	Grade Scale	R
R=	SSN	0	Core Competency Complete Flag	0	Grade Effective Date	0
required	First, Middle, Last Name	R	Course Name	R	Number of Credits	R
O=	Suffix	R	Course Number	R	Credit Description	0
Optional	DOB	R	Course Description	R	Core Course Flag	0
	Street Address	0	Course Semester Session	R	Core Course Type	0
	Student Phone #	0	Course Begin Date	R		

File Submission Summary



Validation Errors Detail Page

File Submission Summary > Validation Errors Detail Page for Submission Number: 548

Validation Errors Log

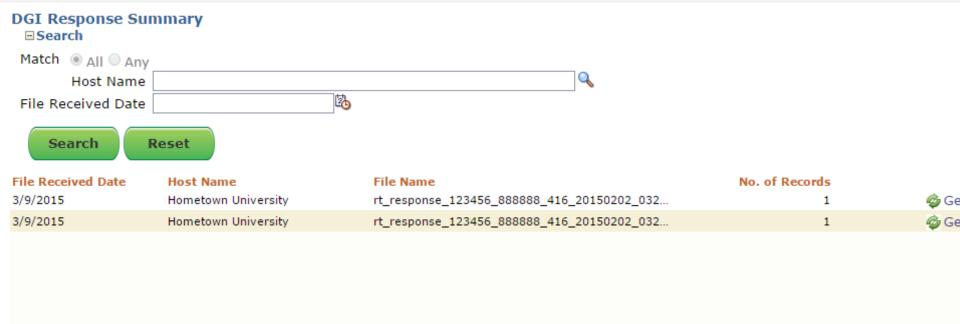
Organization Name: Hometown University

Service Account Number: 10999999

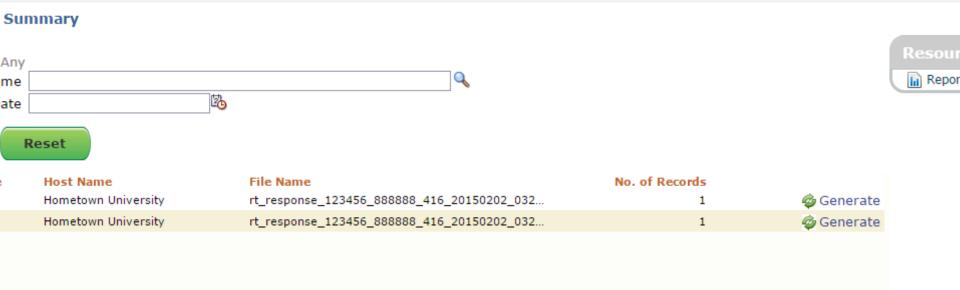
File Submission Summary File Name: Scenario_2_Field_Validation_Fail.txt Client File ID: FieldFail2

Section	Field Name	Error Description	Proposed Solutions	Affected Line Numbers	Error Count
Body	STUDENT ID	Student ID is missing.	The State Student ID is required. Provide a valid State Student ID.	23, 35	2
			Course name cannot be null. Please enter		
Dody	COURSE NAME	Course hame is required	course name and resubmit.	40	-
Body	COURSE NUMBER	Course number is required	Course number cannot be null. Please enter course number and resubmit.	51	1
			Date of birth of the student whose course		
Dody	DATE OF BIRTH	Date of birdir is malformed do	ite information is being submitted must be in the	27	
			following format: yyyyMMdd		
Body	FIRST NAME	First name is required	First name of the student whose course information is being submitted must be provided	6	1
Body	LAST NAME	Last Name cannot contain special characters	Last Name cannot contain numeric values or special characters other than a dash or apostrophe. Remove any numeric values or special characters. If there is a suffix in this field, move it to the Name Suffix field.	70	1
Body	LAST NAME	Last name is required	Last name of the student whose course information is being submitted must be provided.	19	1
Body	SSN	SSN must be 9 digits only (length and digits only)	SSN is invalid. Please validate your SSN and resubmit.	13	1

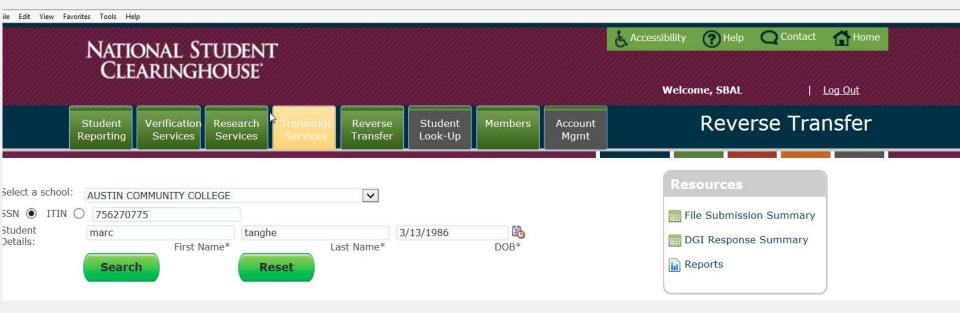
DGI Response Summary View



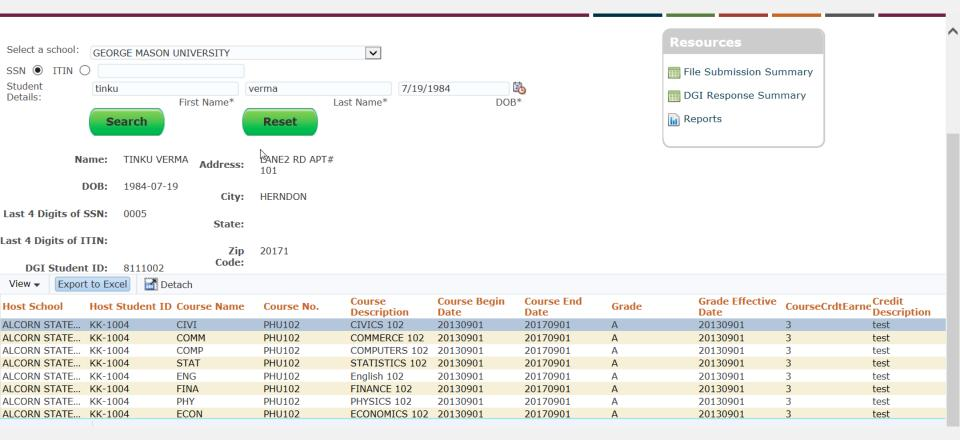
DGI Response Summary View



Student Lookup



Student Lookup



Sign a participation agreement

Work with your partner institutions to participate

Establish a Reverse Transfer account Best of All, Reverse Transfer Is Free!

Increase the degrees at your institution by
Signing Up Today
it is as Easy as 1,2,3

Must participate in Degree Verify and Enrollment Verify



For More Information:

Contact your Regional Director

Dannette Sullivan

and Phil Smith

or
Michelle Blackwell,
mblackwell@studentclearinghouse.org

NATIONAL STUDENT CLEARINGHOUSE®